DISCLAIMER

The information contained in this presentation is not intended as a substitute for professional medical advice, diagnosis or treatment.

It is provided for educational purposes only. You assume full responsibility for how you choose to use this information.

Matthew E. Fink, MD Neurologist-in-Chief New York Presbyterian Hospital / Weill Cornell Medicine

Prevention and Treatment of Stroke







Neurology Scope of Practice

"disorders of brain, spine, muscles, and nerves"

Aging and Memory Loss

Critical Care Neurology

Epilepsy and Clinical Neurophysiology

EEG & Evoked Potentials

General Neurology

Headache and Facial Pain

Hospitalist Neurology

Movement Disorders

Botox therapies

Multiple Sclerosis & Neuro-Immunology

Neuromuscular Disorders

Nerve conductions

Electromyography

Autonomic function

Neuro-Ophthalmology

Neuropsychology

Neurostimulation

Oncology

Sleep-Wake Disorders

Stroke and Cerebrovascular Diseases

Trauma and Concussion







World Health Organization

Of the ten most important global health challenges identified by the WHO, four of them are "brain" related.

Stroke

Dementia

Traumatic Brain Injury

Depression







Global Burden of Disease

Deaths (Top Ten)

Ischemic Heart Disease

Stroke

Lung Cancer

Alzheimer's & other dementia

COPD

Diabetes mellitus

Pneumonias

Colorectal Cancer

Kidney Disease

Other Cardiovascular

Disability

Low Back Pain

Major Depression

Musculoskeletal Disease

Neck Pain

Anxiety Disorders

COPD

Drug abuse

Diabetes mellitus

Osteoarthritis

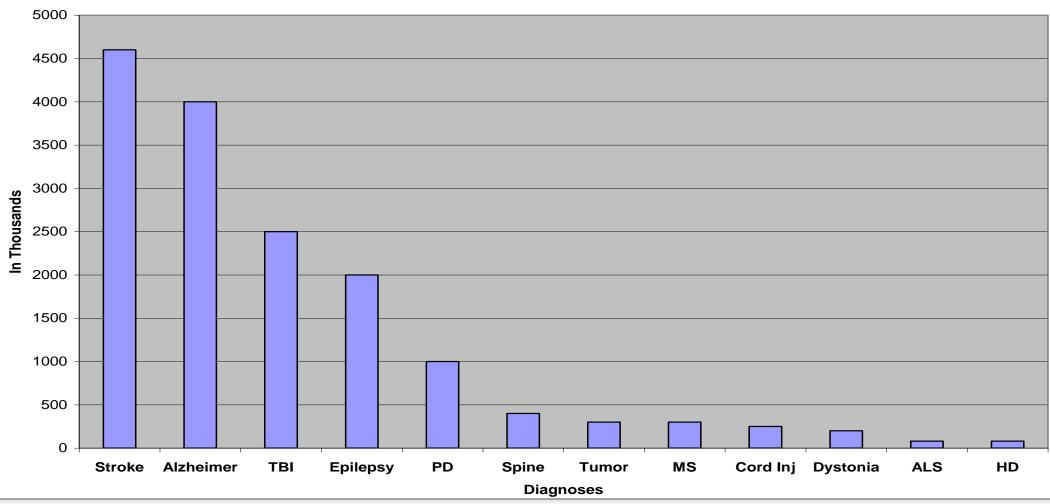
Asthma







Neurological Disorders in the U.S.



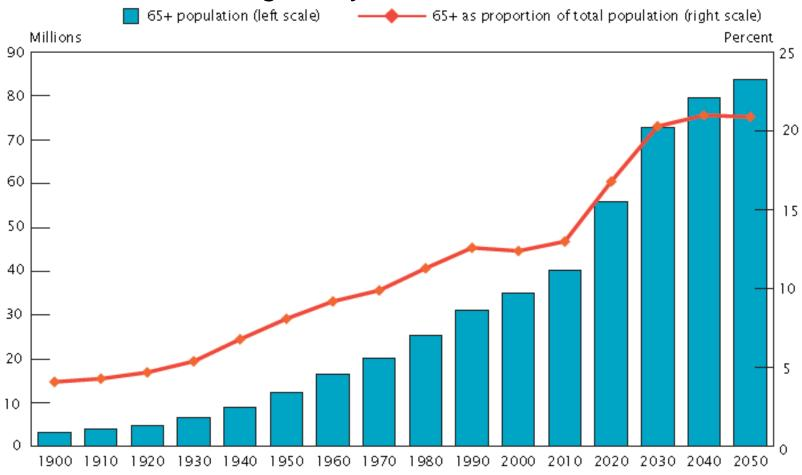






Aging U.S. Population

Age 65 years and older









The Baby Boomers

Every day, until the year 2030,

10,000 Baby Boomers will turn 65.

(www.pewresearch.org)







STROKE in the US - 2018

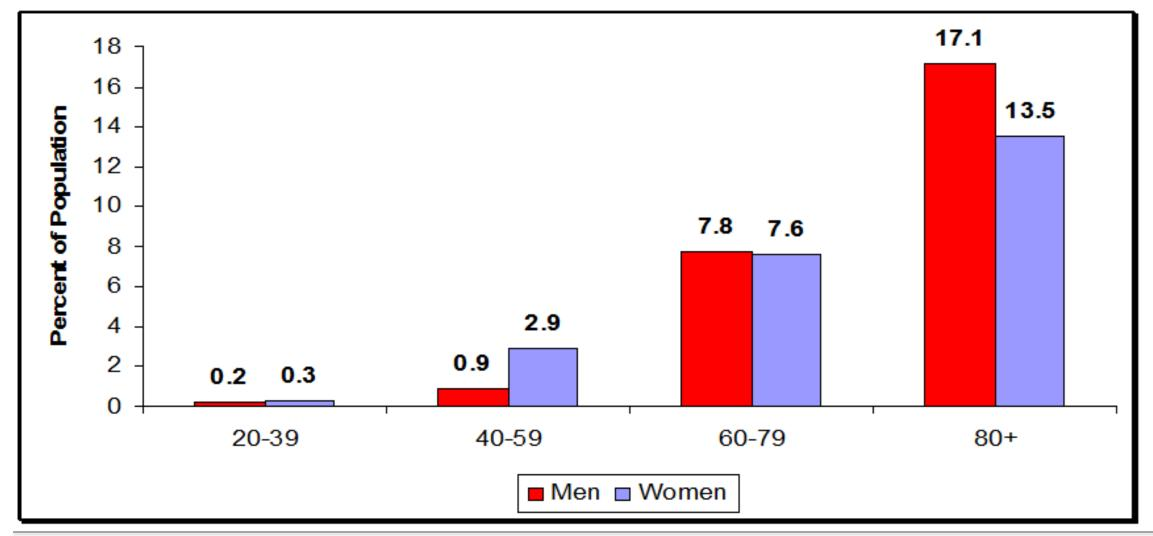
- 795,000 people will suffer a new or recurrent stroke
 - On average, someone suffers a stroke every 40 seconds
- Stroke is the 5th leading cause of death
 - There are 137,000 stroke deaths each year
 - On average, every 4 minutes someone dies of stroke
 - In New York, stroke is the 4th leading cause of death
- Stroke is a leading cause of adult disability
- There are approximately 7,000,000 stroke survivors







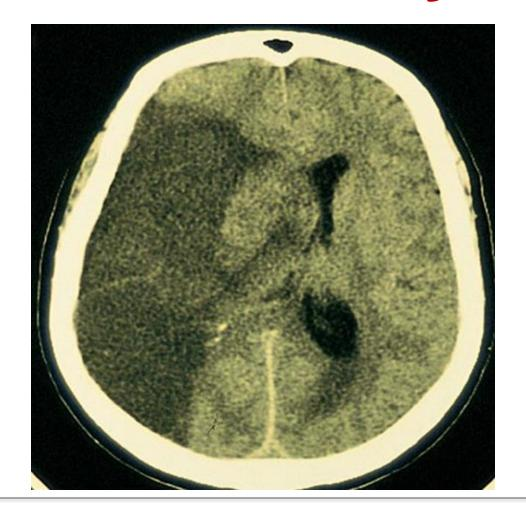
Prevalence of stroke by age and sex (NHANES: 2005-2006)





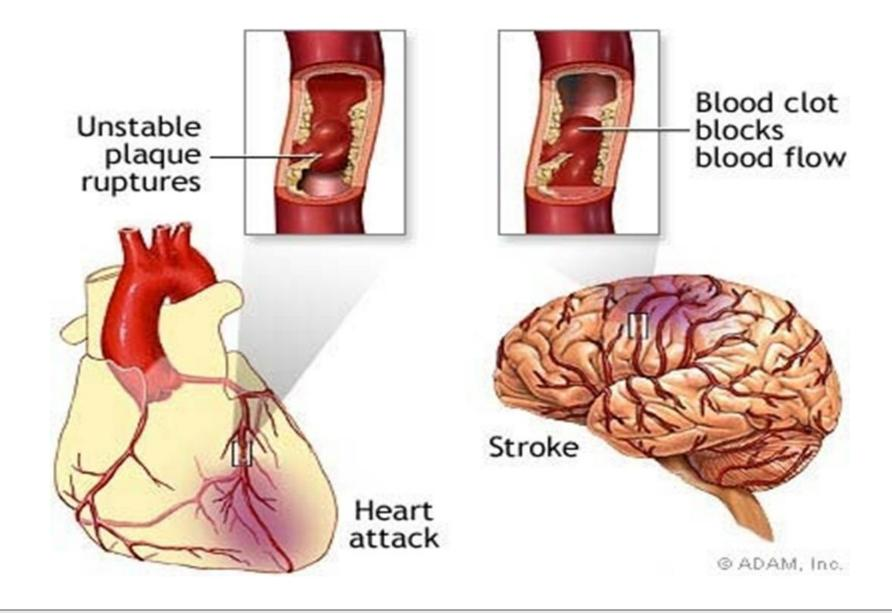


Middle cerebral artery infarction











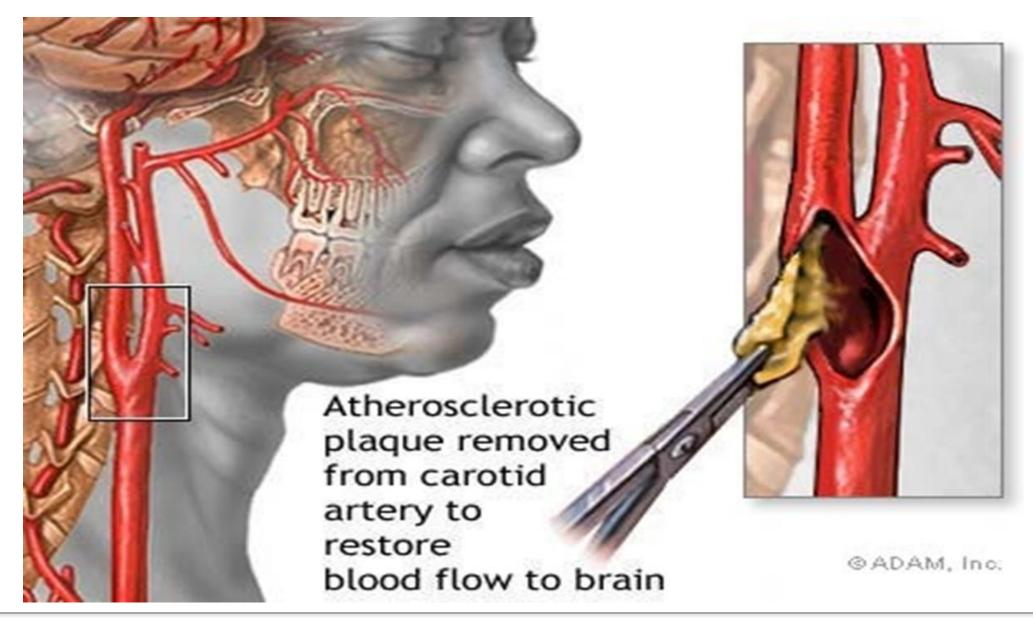


Carotid Artery Atherosclerosis














Carotid Stent














At Risk for Stroke?









Stroke Can Be Prevented!

 With current knowledge and technology we CAN prevent 80 percent of all strokes.

 This includes strokes from aneurysms, vascular malformations, cardiac embolism, and atherosclerosis.





Modifiable Risk Factors for Stroke

- Previous Stroke or TIA
- Hypertension
- Cardiac Disease
- Diabetes and Glucose Metabolism
- Hypercholesterolemia
- Carotid Artery Disease
- Cigarette Smoking
- Lifestyle Factors (obesity, physical inactivity, diet, illicit drug use, emotional stress)
- Oral contraceptives









Stroke Risk Scorecard

Each box that applies to you equals 1 point. Total your score at the bottom of each column and compare with the stroke risk levels on the back.

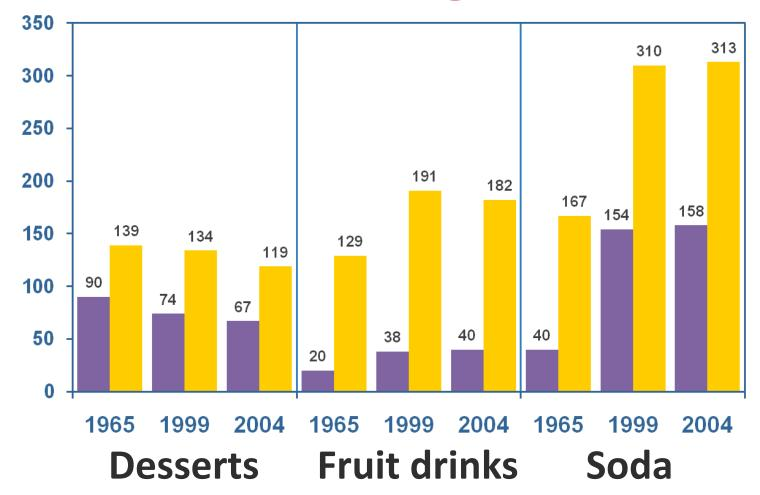
RISK FACTOR	HIGH RISK	CAUTION	LOW RISK
Blood Pressure	>140/90 or unknown	120-139/80-89	< 120/80
Atrial Fibrillation	■ Irregular heartbeat	□ I don't know	Regular heartbeat
Smoking	Smoker	☐ Trying to quit	Nonsmoker
Cholesterol	>240 or unknown	<u>200-239</u>	< 200
Diabetes	■ Yes	■ Borderline	■No
Physical Activity	None	□ 1-2 times a week	■ 3-4 times a week
Weight	Overweight	Slightly overweight	■ Healthy weight
Stroke in Family	Yes	☐ Not sure	■No
TOTAL SCORE	High Risk	Caution	Low Risk







Calories from Sugar in the U.S.









What About Diet?

Eat Food.
Not Too Much.
Mostly Plants.

(Michael Pollan, NY Times, Jan. 28, 2007)

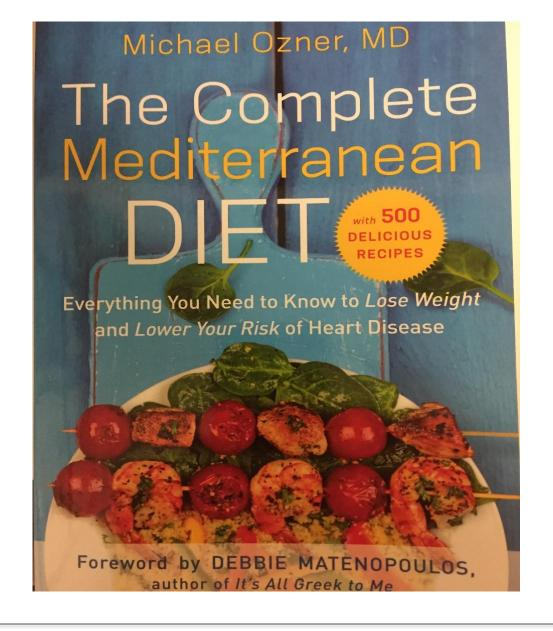
The Mediterranean Diet delays onset of dementia by five years

(Scarmeas et al, NYP/CUMC, Arch Neurol, 2009, 2010, 2015)













Life's Simple 7

(www.heart.org)

Manage Blood Pressure

Control Cholesterol

Reduce Blood Sugar

Get Active

Eat Better

Lose Weight

Stop Smoking

(Protect Against Head Injuries)







Stroke Warning Signs

- Sudden weakness, numbness, or paralysis of the face, arm or leg — especially on one side of the body
- Sudden blurry vision or loss of vision in one or both eyes
- Unable to speak clearly or understand simple statements
- Unexplained dizziness, unsteadiness, loss of balance or coordination, especially when combined with any other symptom
- Sudden, severe headache with no apparent cause often described as – "the worst headache of your life"
- Stroke is an Emergency!

Stroke Prevention, 1997. National Stroke Association







Milestone – 1995

NINDS rt-PA Stroke Study N Engl J Med

- 624 patients treated with 0.9 mg/kg/hour
- Treated in less than three hours; ½ less than 90 minutes
- t-PA group: 31-50% complete recovery
- Control: 20-38% complete recovery
- ICH: 6.4% v. 0.6%
- Mortality: 17% v. 20%







Odds Ratio for Good Outcomes After Intravenous rTPA (Lees, Lancet, 2010)

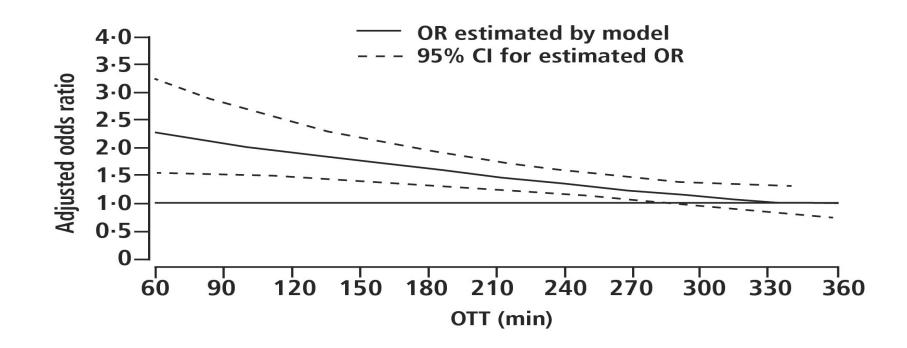








Table 1. Time-to-treat impact on stroke outcomes

	Neurons lost ^a	Synapses lost	Accelerated aging
Per stroke	1.2 billion	8.3 trillion	36 yr
Per hour	120 million	830 billion	3.6 yr
Per minute	1.9 million	14 billion	3.1 wk
Per second	32,000	230 million	8.7 hr

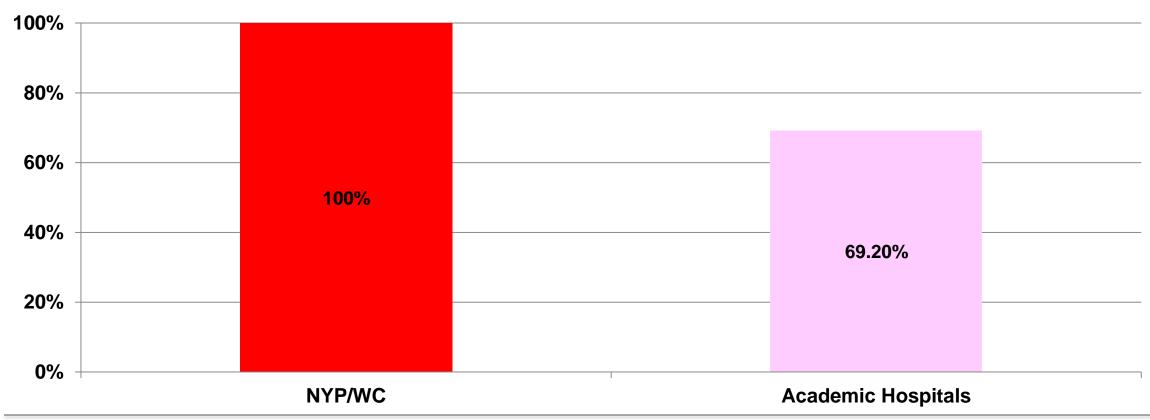
Saver, Stroke, 2006







Percent of Patients Receiving tPA in 60 Minutes or Less: 2014





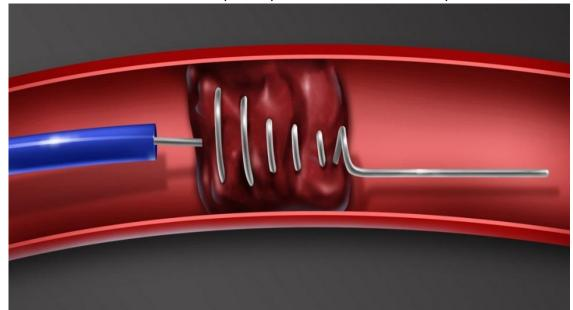




Mechanical Thrombectomy

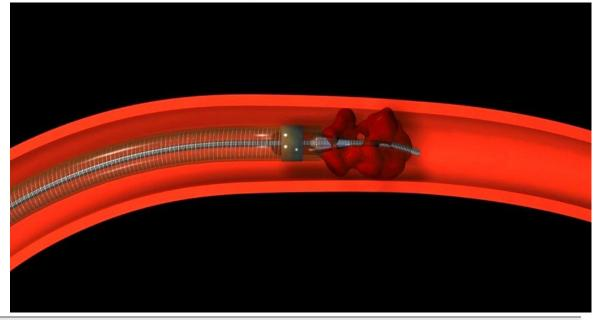
MERCI retriever FDA Approved in 2004

Concentric Medical, Inc, Mountain View, California



Penumbra system FDA Approved in 2008

Penumbra, Inc. Alameda, California









Milestone - 2015


International Stroke Conference

Five separate randomized trials

confirmed the added benefit of

endovascular clot extraction in

addition to IV rt-PA.

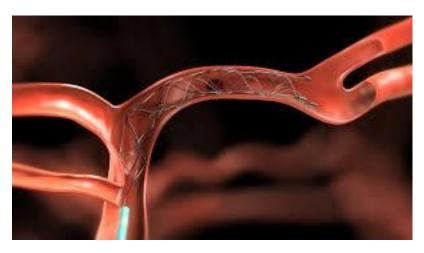


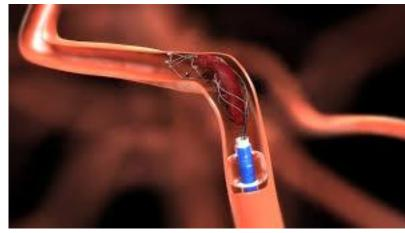





'Solitaire' Stent Retriever









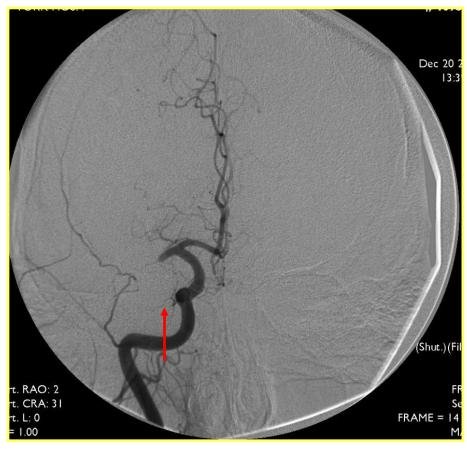




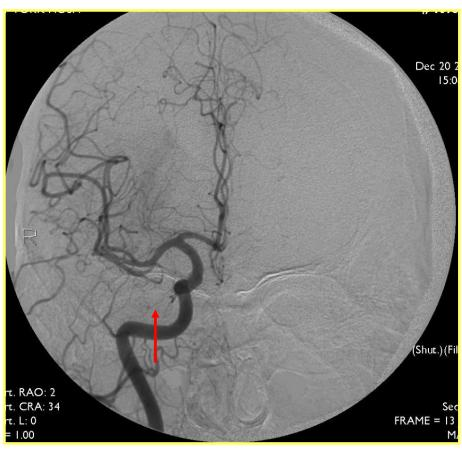
Intracranial Clot Extraction



Intra-Arterial Clot Removal



Angio Before



Angio After

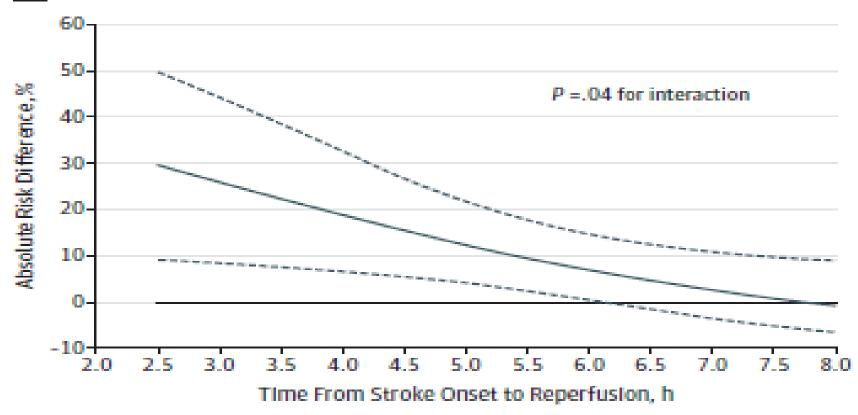






MR CLEAN Intra-arterial Clot Extraction – Time v. Outcome

B Effect of time on achieving mRS score of 0-2: all participants









Tele-Neurology

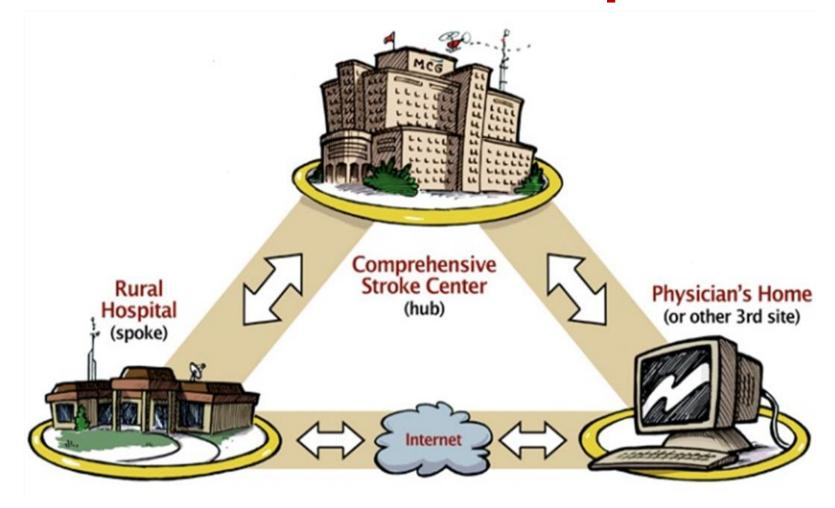








Telestroke – Hub and Spoke Model









New York Presbyterian Mobile Stroke Unit





2016







Potential of the Mobile Stroke Unit



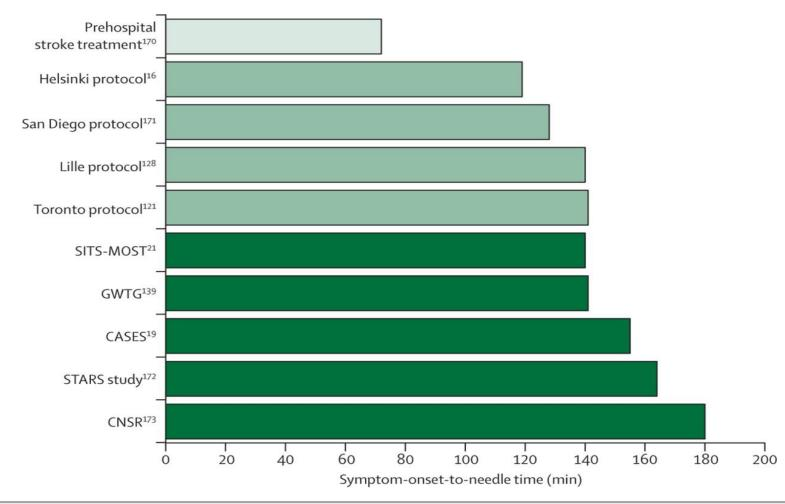
- Bring the physician expertise & diagnostic tools to the patient
- Initiate treatment at the scene
- Cut time to treatment
- Increase tPA delivery & access to endovascular therapy
- Increase chances for better neurologic outcomes







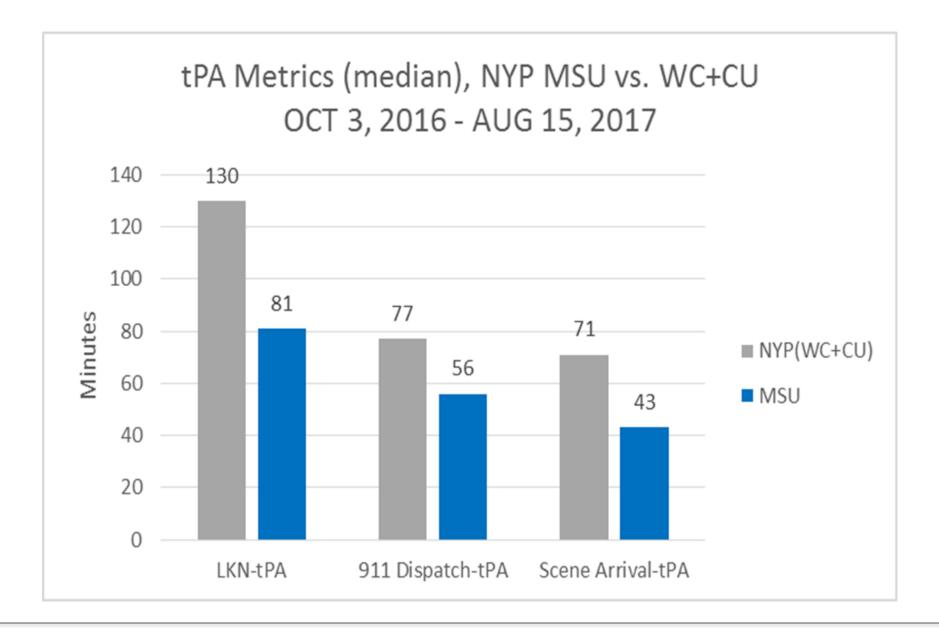
Improving Onset-to-Treatment Times

















Potential of the Mobile Stroke Unit

New Units Deployed

- Queens April 30, 2018
- Brooklyn May 29, 2018



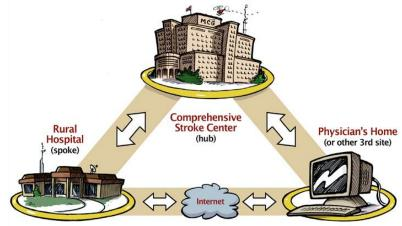


















Questions?



